



Designed by Clyde Johnston in a tribute to the legendary Donald Ross, Glen Dornoch is a traditional course where each hole

flows with the natural terrain of lakes, centuries-old live oaks, and spectacular marsh and river views. Featuring rare-for-the-area 35-foot elevation changes and South Carolina's most beautiful stretch of the Intracoastal Waterway.

This is truly a wonderful site for a championship golf course. Each hole seems to have been crafted by nature rather than by man. The three finishing holes are among the world's best.

The magnificent Glen Dornoch club house features a traditionally-decorated pro shop with an extensive fashion collection. The Pub offers homemade salads, fresh sandwiches, and delicious daily specials...all served with a tranquil view of the unique double green of 9 and 18, plus the scenic Intracoastal Waterway.

AWARDS:

Links Magazine Feature Challenge Hole *Golf Digest's* "Myrtle Beach's Top 10" *Golf Digest's* "South Carolina's Top 25" *Golf Digest's* Places to Play **** 1/2 Rating

To help us maintain a reasonable pace of play, and to ensure that your round is as enjoyable as possible on our challenging course, the staff of Glen Dornoch would strongly recommend you play the following tees according to your handicap:

White

6-9	Blue	25+	Gold
CO	IIDCE D	ATTNC/	CI ODE

0-5 Black 10-25

73.2	145
71.5	137
70.2	127
68.6	116
69.8	129
	71.5 70.2 68.6

Little River SC 1-800-717-8784 • In SC 843-249-2541 www.glendornoch.com E-mail: info@glendornoch.com Keep drive as close to bunkers on left as you dare, to give you best angle for your second. Avoid pot bunker and over the green.

Handicap 11

Par 4

333 308

292

263 246

Red Handicap 11



All uphill, anything center or just right of center is perfect. Make sure to take enough club for uphill second, must clear front bunkers.





Neat little dogleg left, play short and safe, you have a blind second; go for it with the drive, keeping it slightly right, as trouble is worst on left.




play the yardage.

A redan green, just



185 yds. to clear bunkers from white marker



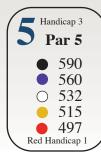




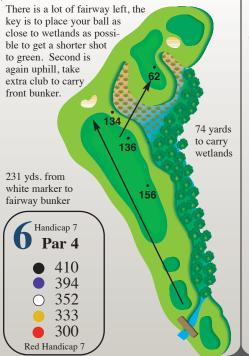
Try to keep your drive down left side for best angle to carry wetlands on second shot. Keep second shot to left side of fairway for best angle approaching the green. Very deep green, make sure of your yardage.

66 yds. to carry wetlands. 176 to 2nd wetland.

262 yds. from white marker to wetlands. 215 to bunker.










Red Handicap 15

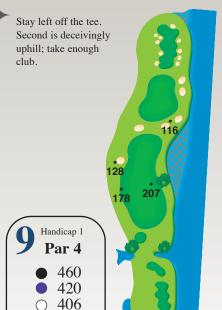


Keep drive left center, safe second should favor left side again; however, the best place to be is as close to right edge of fairway as you dare for best angle into green for the third shot.

214 yds. to crest of fairway from white marker







Tee shot not defined well because of wetlands. A finger of wetland on right measures yards from blue tee, either play short of it, or take enough club to make sure you can clear it. The second and third shots are straight away.

219 vds. to wetlands from white marker

76 yds. to carry wetland from front edge.





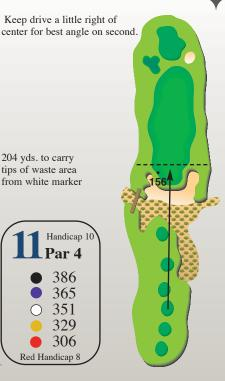
204 yds. to carry tips of waste area from white marker

387

314

Red Handicap 5

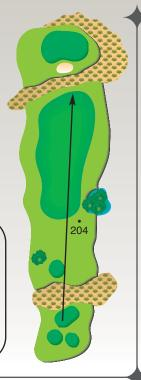




Live oak on left prevents you from aiming too far left, but drive should favor left side. Take enough club to make sure you carry the nasty little pot bunker fronting this green.

279 yds. to wetland from white marker.







What you see is what you get! Just play the yardage, favoring left side of green.



Keep drive down left side of fairway; a short hole, so placement more important than distance. Second should carry on to green, as there is a diabolical mound hidden from view just short of green to deflect short shots.


242 yds. to front of fairway waste area from blue marker





As close to bunkers on right as you dare, leaves you in best position to approach this green. Pay attention to the yardage to the crest of the hill. You don't want to hit it over. Scary second, but you can't deny its beauty!

253 yds to crest of fairway from blue marker







Deep green, play the yardage. Pay attention to pin placement.



From blue tee: 250 yards to bunkers on right-hand fairway, 230 yards to carry wetlands to lefthand fairway. If you carry wetlands, this leaves a short iron to the green. Take it up the right hand fairway and you will have a long iron into a deep green.



From the white tee: 161 yards to carry wetlands to left-hand fairway; 215 yards to bunker